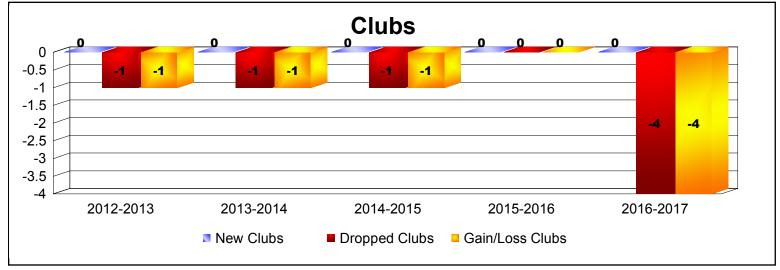
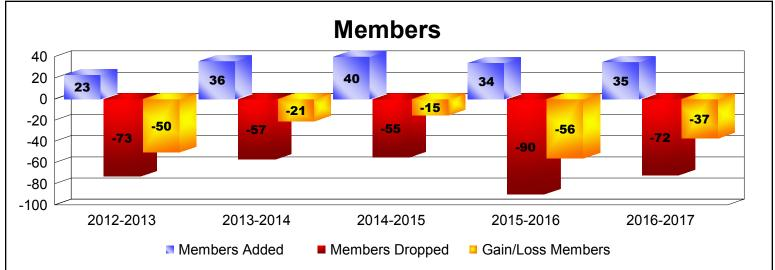
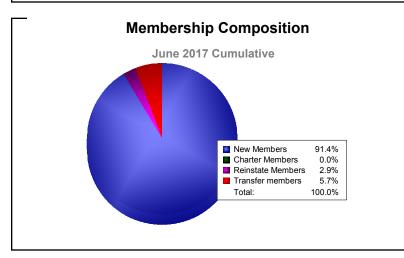
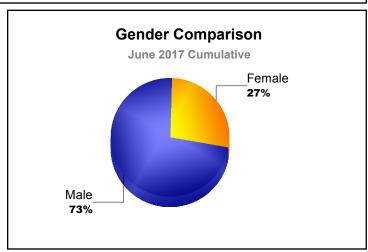
District 101 N As of June 2017 Cumulative

Year	New Clubs	Dropped Clubs	Gain/ Loss Clubs	New Members	Charter Members	Reinstate Members	Transfer Members	Total Member Added	Total Members Dropped	Gain/ Loss Members
2012-2013	0	-1	-1	22	0	0	1	23	-73	-50
2013-2014	0	-1	-1	35	0	1	0	36	-57	-21
2014-2015	0	-1	-1	39	0	1	0	40	-55	-15
2015-2016	0	0	0	31	0	3	0	34	-90	-56
2016-2017	0	-4	-4	32	0	1	2	35	-72	-37
Average	0	-1	-1	32	0	1	1	34	-69	-36









MBR0065 Page 1 of 1 7/21/2017 12:53:20PM